How to lock timesheets? Voila!

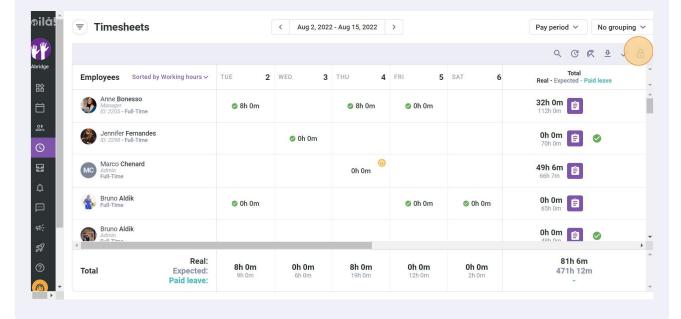


Learn how to lock timesheets with Voilà!

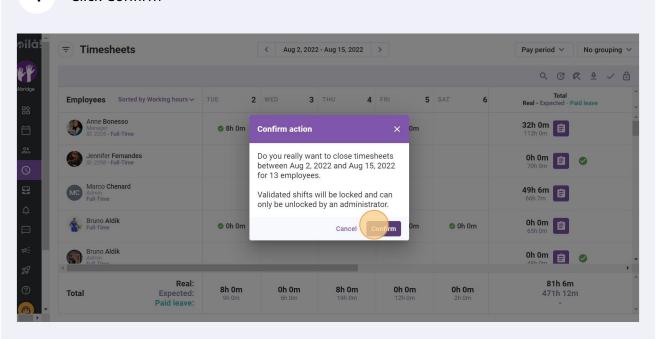
Navigate to https://console.voila.app/en

2 **Click Timesheets** 16 Dashboard 7 days V C Planned hours Draft hours Planned cost 214 hours \$330.00 16 hours TP: 0 • Shifts to approve Assignations to approve Open shifts Replacements 0 Stand by shifts Recurring shifts that end soon Requests to approve Availabilities to approve 2 • Leaves to approve Announcements 17 • 29 •

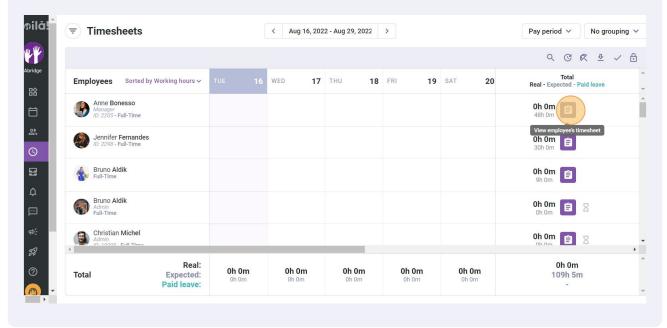
To lock all employee's timesheets at the same time, click on the Lock timesheets icon located on the right in the toolbar

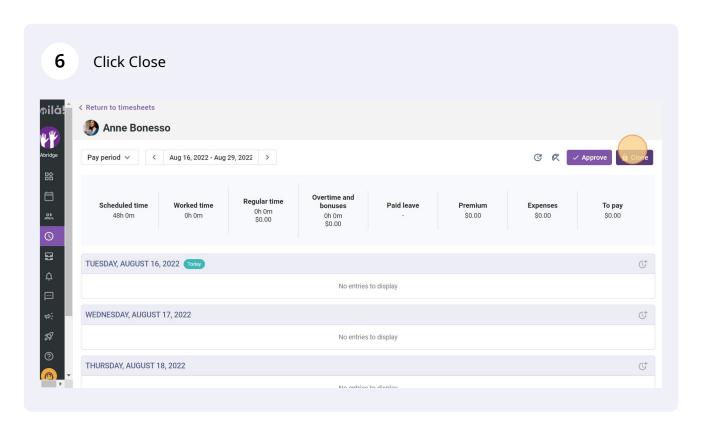


4 Click Confirm



To lock one timesheet at the time, click the View employee's timesheet icon located at the far right of the employee





Click Confirm

